DACINTERNATIONAL



Electronic Pressure Transmitter

HDA 4300 **IECEx Intrinsically Safe IECEx Dustproof Enclosure** IECEx Non-sparking



Description:

The pressure transmitter HDA 4300 in IECEx Intrinsically Safe version has been specially developed for use in potentially explosive atmospheres and is based on the HDA 4000 series.

As with the industrial version. the HDA 4300 with IECEx Intrinsically Safe approval has the field-proven ceramic measuring cell with thick-film strain gauge.

Intended areas of application are, for example, in the oil and gas industry, in mining, on gas turbines or in locations with high levels of dust contamination, e.g. in mills.

Protection types and applications:

Ex ia I Ma

Ex ia IIC T6 Ga Ex ia IIC T6 Ga/Gb Ex ia IIC T6 Gb Ex nA IIC T6,T5,T4 Gc Ex ic IIC T6,T5,T4 Gc

Ex ta IIIC T80/90/100°C Da T₅₀₀ 90/100/110°C Da Ex tb IIIC T80/90/100°C Db Ex tc IIIC T80/90/100°C Dc Ex ic IIIC T80/90/100°C Dc Ex ia IIIC T85°C Da

Special features:

- Accuracy: ≤ ± 0.5 % FS typ.
- Certificate: IECEx TSA 09.0041X / IECEx KEM 08.0014X
- Output signal 4 .. 20 mA
- Very small temperature error
- Excellent EMC characteristics
- Excellent durability

Technical data:

Input data					
Measuring ranges	-1 1; 1; 2.5; 4; 6; 10; 16; 25; 40 bar				
Overload pressures	3; 3; 8; 12; 20; 32; 50; 80; 120 bar				
Burst pressures	5; 5; 12;18; 30; 48; 75; 120; 180 bar				
Mechanical connection	G1/4 A DIN 3852				
Torque value	20 Nm				
Parts in contact with medium	Sensor: Ceramic Mech. connection: 1.4301 Seal: FPM / EPDM				
Output data					
Output signal, permitted load resistance	4 20 mA, 2-conductor R_{Lmax} = (U _B - 12 V) / 20 mA [k Ω]				
Accuracy to DIN 16086, max. setting	≤ ± 0.5 % FS typ. ≤ ± 1.0 % FS max.				
Accuracy at minimum setting (B.F.S.L.)	≤ ± 0.25 % FS typ. ≤ ± 0.5 % FS max.				
Temperature compensation Zero point	≤ ± 0.03 % FS / °C max.				
Temperature compensation Over range	≤ ± 0.02 % FS / °C typ. ≤ ± 0.03 % FS / °C max.				
Non-linearity at max. setting to DIN 16086	≤±0.5 % FS max.				
Hysteresis	≤ ± 0.4 % FS max.				
Repeatability	≤ ± 0.1 % FS				
Rise time	≤ 1.5 ms				
Long term drift	≤ ± 0.3 % FS typ. / year				
Environmental conditions					
Compensated temperature range	-20 +85 °C				
Operating temperature range	-20 +60 °C				
Storage temperature range	-40 +100 °C				
Fluid temperature range¹)	-40 +60 °C / -20 +60 °C				
(€ - mark	EN 61000-6-1 / 2 / 3 / 4 EN 60079-0 / 11 / 26 / 36				
Vibration resistance to DIN EN 60068-2-6 at 10500 Hz	≤ 20 g				
Protection class to IEC 60529	IP 65 (for male EN 175301-803 (DIN 43650) and Binder 714 M18) IP 67 (for M12x1 male, when an IP 67 female connector is used))			
Relevant data for Ex applications	Ex ia, ic Ex nA, ta, tb, tc				
Supply voltage	Ui = 12 28 V 12 28 V				
Max. input current	li = 100 mA				
Max. input power	Pi = 1 W max. power consu ≤ 1 W	ptior			
Connection capacitance of the sensor	$C_i = \leq 22 \text{ nF}$				
Inductance of the sensor Insulation voltage 2)	L _i = 0 mH 50 V AC, with integrated overvoltage protect EN 61000-6-2	tion			
Other data	2.1 31000 0 2				
Residual ripple of supply voltage	≤ 5 %				
Life expectancy	> 10 million cycles 0 100 % FS				
Weight Note: Reverse polarity protection of the supply vol	~ 180 g				

Note: Reverse polarity protection of the supply voltage, excess voltage, override and short circuit protection are provided.

FS (Full Scale) = relative to the full measuring range, B.F.S.L.= Best Fit Straight Line
1) -20 °C with FPM or EPDM seal, -40 °C on request
2) 500 V AC on request

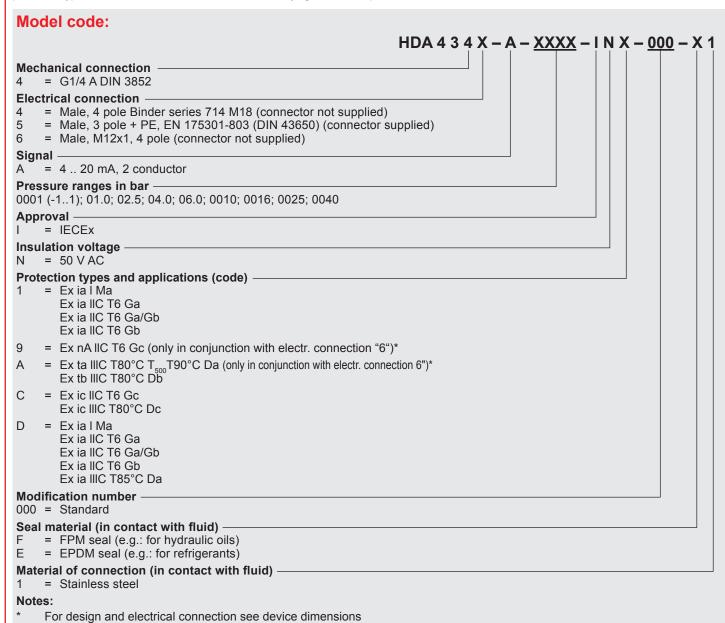
E 18.392.3.0/11.13

Areas of application:

	and application		Ex ia I Ma	Ex ia IIC T6 Ga Ex ia IIC T6 Ga/Gb	Ex ia IIC T6 Gb	Ex nA IIC T6 Gc	Ex ta IIIC T80°C T ₅₀₀ T90°C Da Ex tb IIIC T80°C Db	Ex ic IIC T6 Gc Ex ic IIIC T80°C Dc	Ex ia IIIC T85° C Da
Zones / Categories		Equipment level standard Ma Mining Protection class: intrinsically safe ia with barrier	Equipment level standard Ga, Ga/Gb Gases Protection class: intrinsically safe ia with barrier	Equipment level standard Gb Gases Protection class: intrinsically safe ia with barrier	Equipment level standard Gc Gases Protection class: non-sparking nA	Equipment level standard Da, Db Conductive dust Protection class: Dustproof enclosure	Equipment level standard Gc, Dc Gases/conductive dust Protection class: Intrinsically safe ic with barrier	Equipment level standard Da Conductive dust Protection class: intrinsically safe ia with barrier	
Elect	rical conne	ection	4, 5, 6	4, 5, 6	4, 5, 6	6	6	4, 5, 6	4, 5, 6
Code (see model code)	IECEx	IECEx Australia							
1	✓	✓	✓	✓	✓				
9	✓					✓			
Α	✓						✓		
С	✓							✓	
D	✓		✓	✓	✓				✓

Certificate numbers: IECEx TSA 09.0041X, IECEx KEM 08.0014X

Devices in the ignition protection class "Dustproof enclosure" for the protection types Ex ta IIIC T80/90/100° C Da T500T90/T100/T110°C Da, Ex tb IIIC T80/90/100°C Db and Ex tc IIIC T80/90/100°C Dc are available with flying leads on request. Devices in the ignition protection class "non-sparking" for protection type Ex nA IIC T6, T5, T4 Gc are available with flying leads on request.

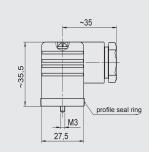


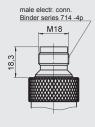
Appropriate accessories, such as electrical connectors, can be found in the Accessories brochure.

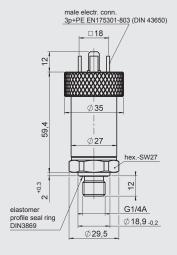
Accessories:

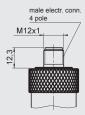
Dimensions:

Protection types and applications (code): 1, C, D

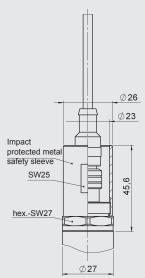








Protection types and applications (code): 9, A



The impact protected metal safety sleeve is included. A straight female connector is required for electrical connection; e.g. female connector M12x1, 4 pole, straight, with 3m shielded cable: ZBE 06S-03, Part No. 6098243

Pin connections:

Binder series 714 M18



Pin	HDA 43x4-A
1	n.c.
2	Signal +
3	Signal -
4	n.c.

EN 175301-803 (DIN 43650)



Pin	HDA 43x5-A
1	Signal +
2	Signal -
3	n.c.
Т	Housing

M12x1, 4 pole



Pin	HDA 43x6-A
1	Signal +
2	n.c.
3	Signal -
4	n.c.

Note:

The information in this brochure relates to the operating conditions and applications

described.
For applications or operating conditions not described, please contact the relevant technical department.

Subject to technical modifications.

HYDAC ELECTRONIC GMBH
Hauptstraße 27, D-66128 Saarbrücken
Telephone +49 (0)6897 509-01
Fax +49 (0)6897 509-1726 E-mail: electronic@hydac.com Internet: www.hydac.com