## DAD INTERNATIONAL



## **Linear Position Transmitter** HLT 2500-L2

Magnetostrictive

For external mount

Resolution 1 µm

### **CANopen**



### **Description:**

The sensor works on the principle of magnetostriction.

This measuring principle determines with high accuracy the position, distance and/ or speed and is based on elapsed time measurement.

Utilising this non-contact and wear-free measuring system, HYDAC offers a version in an aluminium profile housing with external measuring slide or with a sliding magnet for positioning by the operator.

In the CANopen version, the measured value is digitised and made available to the CAN field bus system via the CANopen protocol. The instrument parameters can be viewed and configured by the user via the CANopen object directory using standard CAN software.

The HLT 2500-L2 is primarily used in stationary applications, especially when a partially integrated solution in hydraulic cylinders is not possible.

### **Technical data:**

| Input data   |  |
|--|--|
| Measuring ranges   | 50 4000 mm   |
| Model  | Profile, with top magnet guidance joint  |
| Housing  | Measuring body: Aluminium  |
| Output data  |  |
| Output signal  | CANopen  |
| Resolution   | 0.001 mm   |
| Non-linearity  | ± 0.1 mm (measuring range ≤ 1500 mm)<br>± 0.15 mm (measuring range > 1500 mm)                        |
| Hysteresis   | 0.02 mm (measuring range ≤ 1500 mm)<br>0.1 mm (measuring range > 1500 mm)                            |
| Repeatability  | ≤ 0.005 mm - ≤ 0.05 mm (depends on length)   |
| Temperature coefficient  | ≤ ± 0.0015 % FS / °C   |
| Sampling rate  | Depending on length: ≤ 1.0 m: 1.0 ms ≤ 1.5 m: 1.5 ms ≤ 2.0 m: 2.0 ms ≤ 2.5 m: 2.5 ms > 2.5 m: 3.0 ms |
| Environmental conditions                                       |  |
| Operating temperature range                                    | 0 +70 °C; optionally -20 +70 °C  |
| Storage temperature range                                      | -30 +85 °C   |
| <b>(</b> € mark  | EN 61000-6-1 / 2 / 3 / 4   |
| Vibration resistance acc. to DIN EN 60068-2-6 at 50 2000 Hz    | ≤ 10 g   |
| Shock resistance acc. to DIN EN 60068-2-27 (11 ms / half sine) | ≤ 100 g  |
| Protection class acc. to DIN EN 60529 1)                       | IP 65  |
| Installation position  | No restrictions  |
| Protocol data for CANopen                                      |  |
| CANopen  | EN 50325-4   |
| Bus connection   | ISO 11898-1, ISO 11898-2   |
| CAN Specification 2.0 A  | 11-bit identifier  |
| Device profile for encoder                                     | CiA DS406  |
| Layer Setting Services, LSS                                    | CiA DS305  |
| Layer Management Services, LMT                                 | CiA DS205-1, DS205-2   |
| Transmission rate parameter                                    | 10, 20, 50, 100, 125, 250, 500, 800, 1000 kbit/s<br>Default: 500 kbit/s                              |
| Adjustability  | via DIP switch<br>via LS service, LMT service  |
| Other data   |  |
| Supply voltage   | 24 V DC -20 +10 %  |
| Residual ripple of supply voltage                              | ≤ 250 mV <sub>PP</sub>   |
| Current consumption without output                             | < 150 mA   |
| Weight   | Depending on length:<br>50 mm: 450 g<br>4000 mm: 4150 g  |
| N  |  |

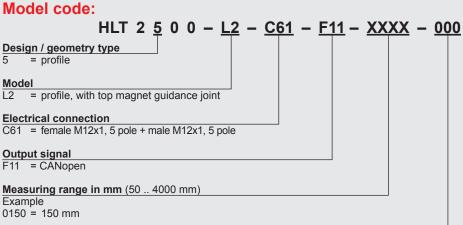
Reverse polarity protection of the supply voltage, overvoltage and short circuit protection are provided.

FS (Full Scale) = relative to complete measuring range

1) With mounted mating connector in corresponding protection class

# **Dimensions:** Rod length Damping zone = 62 Measuring range Zero pos. = 27

**Modification** 000 = standard



**Accessories:** (supplied with instrument) ZBL MS35-39 magnet slide

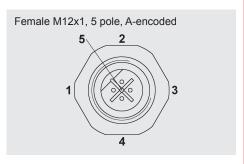
magnet slide part no.: 6105654

Accessories: (not supplied with instrument)

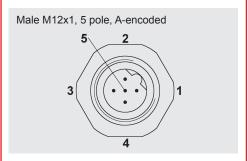
ZBL MV63 position magnet part no.: 6084454 ZBL MU38-20 part no.: 6084455 position magnet ZBL mounting kit part no.: 6105653

More detailed information on accessories as well as on further accessories, such as mating connectors, can be found in the Accessories brochure.

### Pin connections:



| Pin | CANopen OUT     |                          |
|-----|-----------------|--------------------------|
| 1   | Housing         | Shield/housing           |
| 2   | +U <sub>B</sub> | Supply +                 |
| 2 3 | 0 V             | Supply -                 |
| 4   | CAN_H           | Bus line dominant high   |
| 5   | CAN_L           | Bus line<br>dominant low |
|     |                 |                          |



| Pin | CANopen_IN      |                           |
|-----|-----------------|---------------------------|
| 1   | Housing         | Shield/housing            |
| 2   | +U <sub>B</sub> | Supply +                  |
| 3   | 0 V             | Supply -                  |
| 4   | CAN_H           | Bus line<br>dominant high |
| 5   | CAN_L           | Bus line<br>dominant low  |

### Note:

The information in this brochure relates to the operating conditions and applications described. For applications or operating conditions not described, please contact the relevant technical department.

Subject to technical modifications.

### **HYDAC ELECTRONIC GMBH**

Hauptstraße 27, 66128 Saarbrücken Germany Telephone +49 (0)6897 509-01 Fax +49 (0)6897 509-1726 E-mail: electronic@hydac.com