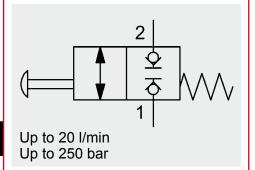
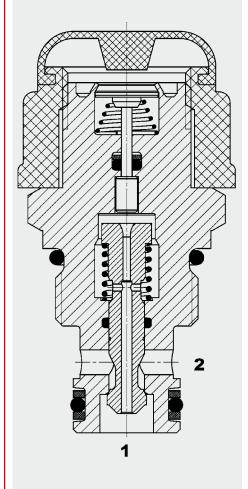


# DAC INTERNATIONAL



## 2/2 Directional Poppet Valve **Manually Operated, Normally Closed** Metric Cartridge – 250 bar WSM06020W...M

#### **FUNCTION**



#### **FEATURES**

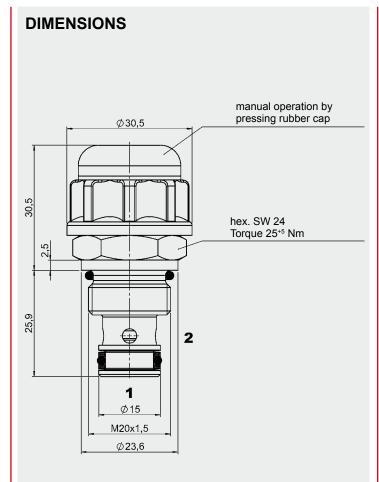
- For use in systems to be controlled manually
- External surfaces zinc-plated and corrosion-proof
- Hardened and ground internal valve components to ensure minimal wear and extended service life
- Low pressure drop due to CFD optimized flow path

### **SPECIFICATIONS**

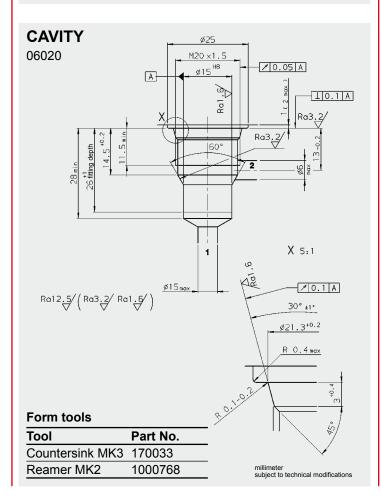
Operating pressure	max. 250 bar		
Nominal flow:	max. 20 l/min		
Operating force:	Thumb pressure (approx. 40 - 70 N)		
Internal leakage:	Leakage-free		
Media operating temperature range:	min30 °C to max. +100 °C		
Ambient temperature range:	min30 °C to max. +100 °C		
Operating fluid:	Hydraulic oil to DIN 51524 Part 1 and 2		
Viscosity range:	min. 7.4 mm²/s to max. 420 mm²/s		
Filtration:	Class 21/19/16 according to ISO 4406 or		
	cleaner		
MTTF <sub>d</sub> :	150 years (see "Conditions and		
		alves" in brochure 5.300)	
Installation:	No orientation restrictions		
Materials:	Valve body:	high tensile steel	
	Poppet:	hardened and ground steel	
	Seals:	NBR (standard) FKM (optional, media temperature range -20 °C to +120 °C)	
	Back-up rings:	PTFE	
Cavity:	06020 metric		
Weight:	0.09 kg		

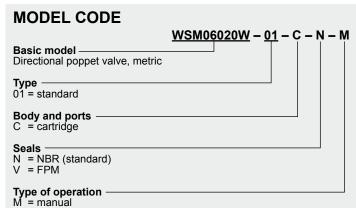
The directional valve WSM06020W...M is a normally closed, manually operated poppet valve.

The valve is operated manually and, as long as the mechanical plunger is pressed, allows flow between port 1 and port 2 in both directions.



millimeter subject to technical modifications





#### Standard models

Model code	Part No.
WSM06020W-01-C-N-M	3059183

Other models on request

#### Standard in-line bodies

Code	Part No.	Material	Ports	Pressure
R06020-01X-01	275266	Steel, zinc-plated	G 3/8	420 bar
R06020-10X-01	276842	Steel, zinc-plated	G 3/8	420 bar

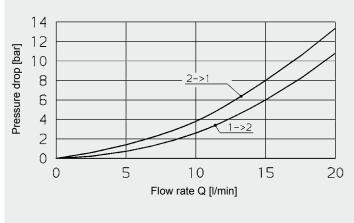
Other line bodies on request

#### Seal kits

Code	Part No.
SEAL KIT 06020-NBR	3119017
SEAL KIT 06020-FKM	3262477

#### **PERFORMANCE**

Measured at  $v = 33 \text{ mm}^2/\text{s}$ ,  $T_{oil} = 46 ^{\circ}\text{C}$ 



**Note**The information in this brochure relates to the operating conditions and applications described. For applications or operating conditions not described, please contact the relevant technical department.

Subject to technical modifications. **HYDAC Fluidtechnik GmbH** Justus-von-Liebig-Str. D-66280 Sulzbach/Saar Tel: 0 68 97 /509-01 Fax: 0 68 97 /509-598 E-Mail: flutec@hydac.com