HYDAC INTERNATIONAL



Angle Sensor HAT 1425 for joint integration

CAN interface Two-chamber design



Absolute

Singleturn, 14 bit

Features

- Contactless, magnetic measurement
- Particularly suited for the integration inside of joints and in bolts
- Simple fixing of a flat lever without connection shaft
- IP 6K9K (two-chamber design)

Description

HAT 1400 is an absolute measuring singleturn angle sensor.

Thanks to its compact design and its small diameter, the sensor is particularly suited for the integration inside of joints and in bolts. A connection with two screwing bores enables simple fixing of a flat lever without connection shaft.

Due to its two-chamber design, the electronic unit is completely encapsulated which means it meets IP 6K9K if the electrical connection is carried out accordingly.

The measured value is digitized and made available to the CAN field bus system via the CANopen protocol or the J1939 protocol. The instrument parameters can be viewed and configured by the user using standard CAN software.

Application fields

Thanks to its non-contact magnetic measuring method and its robust design, the HAT 1400 is ideally suited for the measurement of the rotational angle in mobile machines.

The sensor is therefore suitable for a large variety of applications in the automobile industry and in mobile work machines.

Especially for the use in public traffic vehicles, HAT 1425 is approved for road vehicles according ECE type approval via the E13 approval.

(HYDAC) 1

Technical details

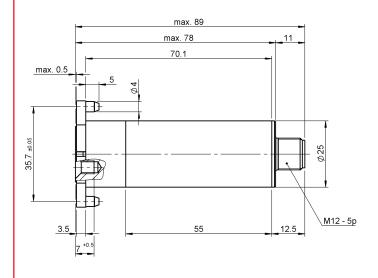
l'echnical details				
Input data				
Measurement range	0 360 °			
Direction of rotation	No orientation restrictions			
Max. axial load	60 N			
Max. radial load	100 N			
Material, housing	Stainless steel			
Material, rotatable fixing ring	Stainless steel			
Output data				
Output signal	CANopen protocol or SAE J1939 protocol, depending on version			
Resolution	14 bit			
Accuracy	± 0.1° typ.			
(at room temperature)	± 0.2° max.			
Accuracy (over the temperature range)	± 0.05 ° / 10 K typ. ± 0.1° / 10 K max.			
Repeatability	≤ ± 0.05 °			
Angle increase	cw / ccw (factory-set)			
Environmental conditions				
Operating temperature range	-40 +85 °C			
Storage temperature range	-40 +85 °C			
(Emark	EN 61000-6-1 / -2 / -3 / -4			
E ³ mark	E13*10R05/01*15314*00			
Vibration resistance acc. to DIN EN 60068-2-6: 2008	7.5 mm (5 Hz ≤ f < 8.2 Hz) 2 g (8.2 Hz ≤ f < 2000 Hz)			
Shock resistance acc. to DIN EN 60068-2-27: 2010	20 g (11 ms in 3 axes)			
Protection type to DIN EN 60529 ¹⁾	IP 67, IP 6K9K (electronics)			
Protocol data for CANopen				
Communication profile	CiA DS 301 V4.2.0			
NMT-Services	CiA DSP 302 V4.1			
Layer setting services and protocol	CiA DSP 305 V2.2			
Encoder Device Profile	CiA DS 406 V3.2			
Baud rates	10 kbit/s to 1 Mbit/s according to DS305 V2.2			
Transmission services				
- PDO	Measured value as 32 bit			
- Transfer	synchronous, asynchronous, cyclical			
Node ID/ Baud rate	Adjustable via LSS			
Protocol data for SAE J1939				
Data Link Layer	SAE J1939-21			
Network Layer	SAE J1939-31			
Network Management	SAE J1939-81			
Default Settings	Baud rate: 250 kbit/s; CAN Data Source Address: 1			
Other data				
Supply voltage	936 V DC			
Residual ripple of supply voltage	≤ 5 %			
Power consumption	< 1.4 W			
Weight	With fixing ring: ~ 135 g with mounting flange: ~ 166 g			
Nata: Boyoroo polarity protoction of the oupply voltage	a averyaltage avertide and short circuit protection are provided			

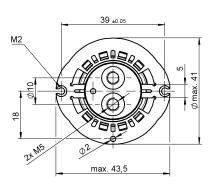
Note: Reverse polarity protection of the supply voltage, overvoltage, override and short circuit protection are provided.

¹⁾ With mating connector of corresponding protection type fitted

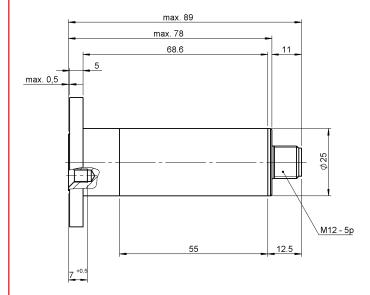
Dimensions

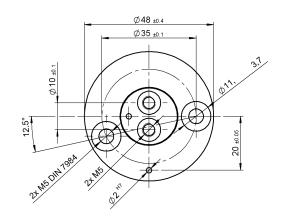
Mounting M04 (fixing ring)





Mounting M05 (mounting flange)





Pin connections

M12x1, 5 pole	Pin	Output signal: F1X	
		Signal	Description
	1	CAN_SHLD	Shield/housing
	2	CAN_V+	External supply +
	3	CAN_GND	Ground / 0 V / V -
	4	CAN_H	Bus line dominant high
	5	CAN_L	Bus line dominant low

Model code

	HAT 1 <u>425</u> - <u>F1X</u> - <u>XXXX</u> - <u>P01</u> - <u>DK21</u> - <u>MXX</u> - <u>000</u>
Resolution	
4 = 14 Bit	
Housing diameter	
25 = 25 mm	
Output signal	
F11 = CANopen F12 = SAE J1939	
Measuring range in ° and rotational direction ¹⁾	
360R = 360°, clockwise rotation 360L = 360 °, anti-clockwise	
Connection code, electrical	
P01 = Installation plug M12x1; 5 pole, axial	
Mechanical connection	
DK21 = Rotatable fixing ring Ø21 with 2x M5 bores	
Fixing type	
M04 = Fixing ring (supplied with the device) M05 = Mounting flange	
Modification number	

000 = Standard

Accessories:

Appropriate accessories, such as mating connectors, can be found in the Accessories brochure.

Note:

Special models on request ¹⁾ Viewed from the fixing side

Note

The information in this brochure relates to the operating conditions and applications described. For applications or operating conditions not described, please contact the relevant technical department. Subject to technical modifications.

HYDAC ELECTRONIC GMBH

Hauptstraße 27 66128 Saarbrücken/Germany Telephone +49 (0)6897 509-01 Fax +49 (0)6897 509-1726 E-mail: electronic@hydac.com Internet: www.hydac.com